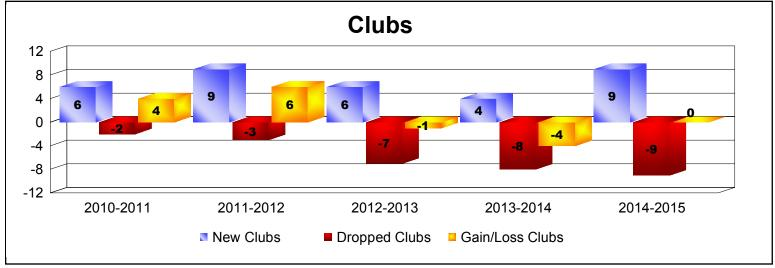
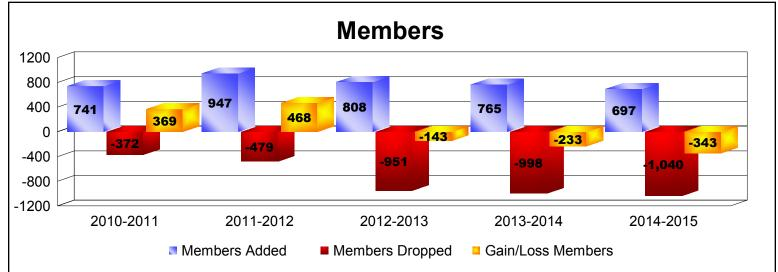
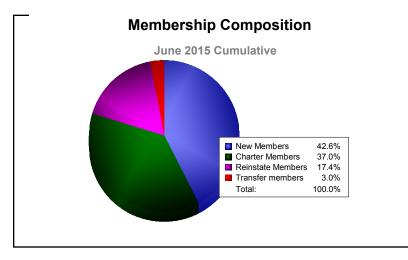
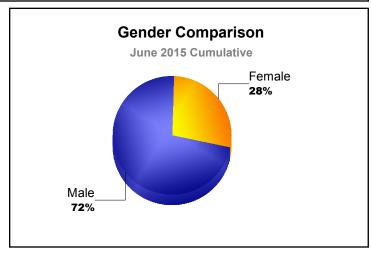
District 321A2 As of June 2015 Cumulative

Year	New Clubs	Dropped Clubs	Gain/ Loss Clubs	New Members	Charter Members	Reinstate Members	Transfer Members	Total Member Added	Total Members Dropped	Gain/ Loss Members
2010-2011	6	-2	4	527	185	28	1	741	-372	369
2011-2012	9	-3	6	636	242	31	38	947	-479	468
2012-2013	6	-7	-1	610	151	42	5	808	-951	-143
2013-2014	4	-8	-4	438	191	122	14	765	-998	-233
2014-2015	9	-9	0	297	258	121	21	697	-1040	-343
Average	7	-6	1	502	205	69	16	792	-768	24









MBR0065 Page 1 of 1 7/23/2015 9:09:37AM